

Renzulli Learning Profiler Instructions

Welcome to Renzulli Learning! We would like to invite you to complete your very own Renzulli Profile! The Profile is used to identify student interests, learning styles and expression styles. The Renzulli Profiler has helped millions of students to develop advanced learning skills by leveraging their strengths and interests.

The Renzulli Profiler takes approximately 15 minutes to complete.

- 1. To complete your Profile, please go to <u>http://renzullilearning.com/</u>
- 2. In the upper right of the web page you will find the login options.

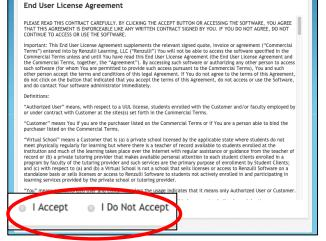


- We have created a login for you:
 - Username: your e-mail address
 - Password: as requested or provided. Click "Forgot your password" if you are unsure and you will receive an email with further directions.

RenzulliLearning

- 3. Select: Teacher from the drop-down menu, then Click: Login
- 4. You will be taken to the License Agreement page. This will occur the first time each user accesses the system.
- 5. Click the: **Accept** option.
- 6. Use the drop-down menu in the upper-right corner to toggle over to the Student site.






7. The **Profiler Page** will render.

ensure the data is accurate.

Answer each question thoughtfully to

RenzulliLearning	Home Inbox	Calendar	Journal	Groups Se	arch Help	Leanne ▼
(2) The Profiler	My Enrichment	Activitie	es		My Project	S
An My Interest Areas					Swite	ch Your Profile
1. Think about your interests. Most kids your a or dislike these things.	age have interests in o	ne or more t	hings. Check	the circle th	at tells how m	uch you like
	age have interests in o Really Like	ne or more t Like	hings. Check Not sure	the circle th		uch you like y Dislike
	-		-		e Reali	
or dislike these things.	Really Like Really Like:	Like Like:	Not sure	Dislike	e Realf :: Really	y Dislike / Dislike:



SWITCH YOUR PROFILER OPTIONS

- PK-1 students default to Bypass the Profiler
- Grades 2-4 default to the EZ Read Profiler •
- Grades 5-12 default to the Standard • Profiler and it is available in multiple languages

Note: it is recommended for older students to stick to the Standard Profiler as they will tend to be more thoughtful in their responses and for better accuracy of their Profile results.

Printable Copy

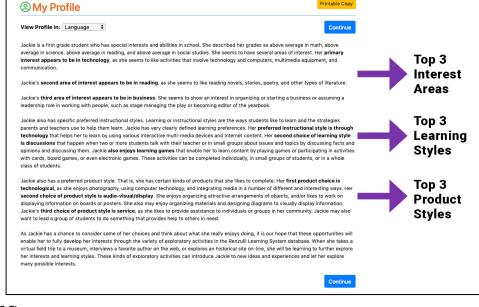
- Teachers should choose the Profiler their students will experience, or to save time can choose the EZ-Read version
- 8. At the conclusion of the assessment, your Profile will be available.

We hope you enjoyed the experience and find these results valuable. Now you can explore the Enrichment Activities that are targeted directly to your Profile results!

When you're ready, take a peek at the **Teacher** site by clicking your name at the top of your screen.

If you have any questions, please contact us!

Thank you, Your Friends at Renzulli Learning



info@RenzulliLearning.com / +1 (203) 680-8301